




ASSEMBLY INSTRUCTION

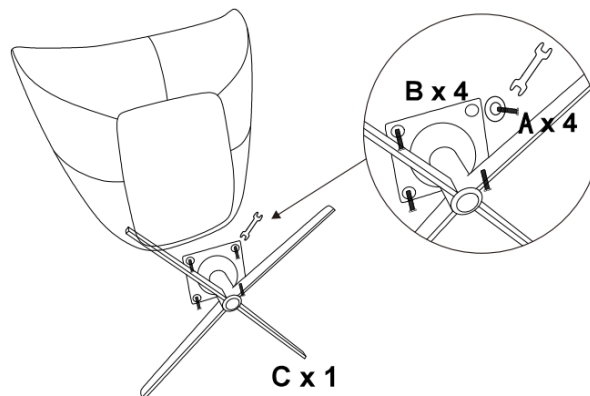
ITEM: (W2112) CC733-SW-049 Hughes Swivel Chair
CC733-SW-075 Hughes Swivel Chair

Thank you for purchasing this quality product. Be sure to unpack carefully looking for small parts which may have come loose during shipment.

Read all instruction and study the drawing carefully before starting the assembly process .

PART LIST

NO.	DRAWING	DESCRIPTION	Q'TY
A		Bolt	4 PCS
B		- Washer	4 PCS
C		Swivel base	1 PC



Take down the bag from the carton of the chair,
swivel base are packed inside. Assemble the base as the picture shows.